

Design by Helena Chmelíková

PRECIOSA CandyTM

111 01 363; 6 mm



$PRECIOSA\ Twin^{\scriptscriptstyle TM}$

117 O1 323; 2 x 4 mm



PRECIOSA Rocailles

331 19 001; 10/0



Preciosa Ornela introduces beads and seed beads from the PRECIOSA Traditional Czech Beads $^{\text{TM}}$ brand.

Preciosa-Ornela.com



Pin

Today, you can try out something unconventional. Create a distinctive pin and use it to decorate your hair or a rough knit sweater. Enjoy beadworking with the PRECIOSA Twin™ and PRECIOSA CandyTM Pressed Beads.

Materials and tools:

PRECIOSA CandyTM (C) 111 01 363; 6 mm; 00030/29501 dark rainbow



PRECIOSA TwinTM (T) 117 O1 323; 2 x 4 mm; 23030 purple

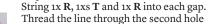




PRECIOSA Rocailles (R) 331 19 001; 10/0; 03692 pink



of the T from Step 1. At the end, thread the line through 1x R and 1x T. Also thread - a 0.20 mm nylon line; a thin needle; the line through the second hole at the T. scissors; glue for non-absorbent materials; knitting needles (for socks - 5x, size 5,







Difficulty:

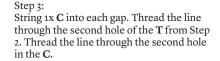
Technique: sewing



Procedure:

String 4x T. Tie them off. Thread the line through both holes of the T closest to the knot.











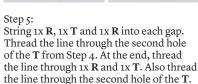


String 1x T into each gap. Thread the line through the second hole in the T from Step 3.

















Step 7: String a total of 7 rows with **C**. End it with





String 3x R into each gap. Thread the line through the second holes of the **T**. Thread the line through one more time. Finish the line.



Glue the decoration to the needle.